

he PZM30 D is a Pressure Zone Microphone® designed for professional recording, sound reinforcement and broadcasting. It has many applications, from miking full orchestras or individual musical

instruments to security or teleconferencing.

The PZM30 D has a switchable dual frequency response: rising (R) or flat (F). The "rising" position adds brilliance. This makes it useful wherever a crisp attack is desired, such as on percussion, drums, or piano. The user can get a bright sound without boosting high frequencies on the recording console; the result is lower noise. The "flat" position provides a smooth, flat, high-frequency response for natural sound reproduction.

These sturdy microphones are especially reliable because they can be used with a rugged detachable cable. The output is a male 3-pin XLR-type, balanced and low impedance, which permits long cable runs without hum pickup or high-frequency loss.

Like other Pressure Zone Microphones, the PZM30 D utilizes the Pressure Recording Process in which a miniature condenser microphone capsule is positioned very close to

a sound-reflecting plate or boundary. The capsule is mounted in the "Pressure Zone" just above the boundary, a region where sound coming directly from the sound source combines in phase with sound reflected off the boundary. The benefits are a wide, smooth frequency response free of phase interference, excellent clarity and "reach," a hemispherical polar pattern, and uncolored off-axis response.

### **Operating Instructions**


The PZM30 D features self-contained electronics which allows it to plug directly into a standard 12-48 VDC phantom power supply.

AKG/Crown makes an AC-powered model PH4B supply for powering up to four PZMs. Also available is a single-channel AC/battery supply, AKG/Crown model PH1A. For special applications, you can make your own battery supply as suggested in Fig. 3 on the reverse side.

Using two-conductor shielded microphone cable, plug the microphone into a phantom power supply. Connect the power supply output to a mixer mic input, or if your mixer has phantom power built in, simply plug the PZM directly into a mixer mic input.



# PRESSURE ONE MICROPHONE ®



#### **Specifications**

**Type:** Pressure Zone Microphone. **Transducer:** Electret condenser.

Frequency response: 20 Hz to 20 kHz. See Fig. 1.

Polar pattern: Hemispherical when used on a floor, wall or ceiling.

### Open circuit sensitivity:

7 mV/Pa\* (-43 dB re 1 volt/ Pa). Power sensitivity: -43 dB re 1 mW/Pa.

EIA sensitivity -135 dBm.

**Impedance:** 240 ohms, balanced. Recommended minimum load impedance 1000 ohms.

Self-noise: 20 dB equivalent sound pressure level, A-weighted.

S/N ratio: 74 dB at 94 dB SPL.

Maximum Sound Pressure Level: 150 dB SPL at the microphone produces 3% THD.

Polarity: Positive pressure on the diaphragm produces positive voltage on pin 2 with respect to pin 3 of the output connector.

Operating voltage: Phantom power, 12 to 48 volts DC, positive voltage on pins 2 and 3 with respect to pin 1 of the output connector.

Current drain: 1.1 mA.

Connector: Male 3-pin XLR-type

Cable: None supplied; use 2-conductor shielded

microphone cable.

Switch: Frequency-response select switch for rising

or flat response.

Color: Black.

**Weight:** 6.5 ounces (184 grams). **Dimensions:** 6-in. x 5-in. x .75-in.

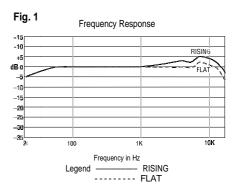
(15.2 cm x 12.7 cm x 1.9 cm). See Fig. 2.

### Included accessories:

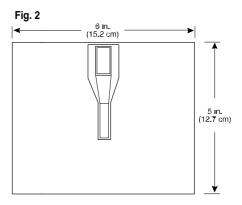
PZM windscreen, carrying pouch.

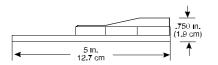
Optional accessories: PH4B phantom power supply (4 channels, AC powered). PH1A phantom power supply (1 channel, battery or AC-adapter powered).


\*1 pascal = 10 dynes/cm² = 10 microbars = 94 dB SPL.

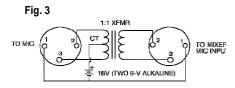


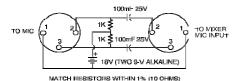
Low-frequency response depends on size of surface.











If your mixer or recorder requires an unbalanced phone plug connector, modify the cable leaving the power supply as follows: Solder the cable shield and the pin-3 lead to the phoneplug ground terminal. Solder the pin-2 lead to the phone plug "hot" or "tip" terminal.

### **Placement**

PZMs are designed to operate on any stiff nonabsorbent boundary (or surface). Typical boundaries are a floor, wall, ceiling, or table. This type of mounting improves the lowfrequency response.

The published response curve is measured on an "infinite" boundary such as a floor, ceiling or wall. The microphone's low-frequency response depends on the size of the boundary on which it is placed. Specifically, the response begins to shelve down at and below the frequency F, where F=750/D and D=the boundary dimension in feet. At approximately F=188/D,

the output of the microphone is down 6 dB, becomes omnidirectional, and maintains a flat response down to approximately 30 Hz.

Several placement examples are described in the AKG/Crown Boundary Mic Application Guide, which may be obtained from your dealer or by writing directly to AKG/Crown.

#### Architects' and Engineers' Specifications

The microphone shall be the AKG/Crown PZM30 D or equivalent. The microphone shall have a hemispherical pattern (when used on an infinite boundary). The element shall be a subminiature electret type of rugged construction. A smooth frequency response from 20 Hz to 20 kHz shall be obtained. The response shall be switch-selectable between flat (F) or rising (R).

The microphone shall employ the patented PRP principle for maintaining phase coherency, thus eliminating comb filtering in the audible spectrum.

The PZM30 D shall have a sensitivity of

- 43 dBV/Pa. The microphone shall accept 150 dB SPL input while contributing no greater than 3% THD (open circuit termination). Equivalent noise shall be typically 20 dBA re 0.0002 dyne/cm². The microphone color shall be black. The microphone connector shall be a male 3-pin XLR-type. The AKG/Crown PZM30 D is specified.

### Warranty

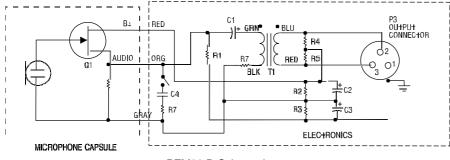
AKG/Crown professional microphones are guaranteed unconditionally against malfunction from any cause for a period of three years from date of original purchase. Please refer to the enclosed full warranty statement for more detail.

## Service

If the microphone does not function properly, replace or repair mic cables, replace the battery or check the power supply.

If you determine that the microphone product is defective, return the complete product in its original packaging to one of the addresses below. For further assistance or technical support call the international helpdesk at

+43 676 83200 888.



PZM30 D Schematic



AKG ACOUSTICS GMBH LAXENBURGERSTRASSE 254 1230 VIENNA AUSTRIA

AKG ACOUSTICS, U.S. SERVICE 24950 GROVE VIEW ROAD MORENO VALLEY, CA 92551 U.S.A

© 2015 HARMAN International Industries, Incorporated. All rights reserved. AKG is a trademark of AKG Acoustics GmbH, registered in the United States and/or other countries. Features, specifications and appearance are subject to change without notice.

www.akg.com